ogojek

Evangelizing Analytics to Drive Growth in Emerging Markets

Rebecca Rossellini Data Evangelism Lead at Gojek





A mobile app for daily needs. The Gojek app offers various services: transport, food delivery, courier logistics, instant shopping, professional massages, payments, and more.







Our Solution for Every Customer's Needs

🔕 goride	😗 gofood	😡 goglam	🔁 gopay	
🕾 gocar	😨 gobuy	🙆 gomassage	🌚 gopoints	
gosend	🙆 goshop	🚹 godaily	📵 gopulsa	
🗔 gobox	🔁 gomed	👩 golaundry	🗊 gobills	
合 gobluebird	🔗 gotix	🖰 goclean	📀 goauto	

📀 gojek

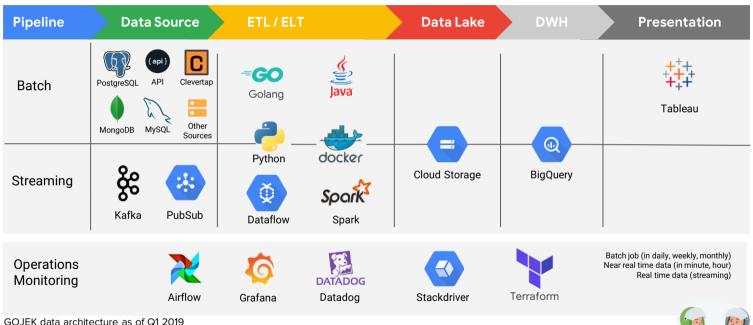
Our Global Footprint

Operating in 207 cities throughout South East Asia

+155m app downloads +400k merchants +2m

+100m monthly booking

As Gojek grows, so does the complexity of our data





5

🗿 gojek

... and its volume!





> 1,000

Growing Data Volume per Month Data Sources

Dashboards and Reports

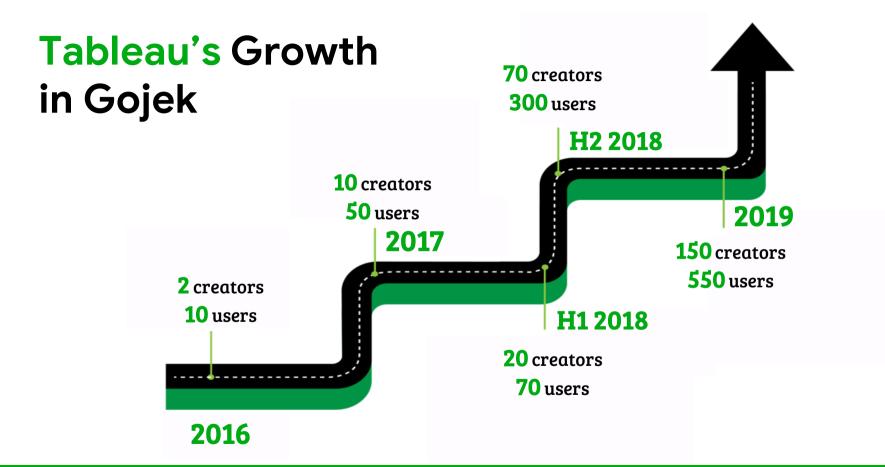
> 50%

Employees are Weekly Active Data Platform Users

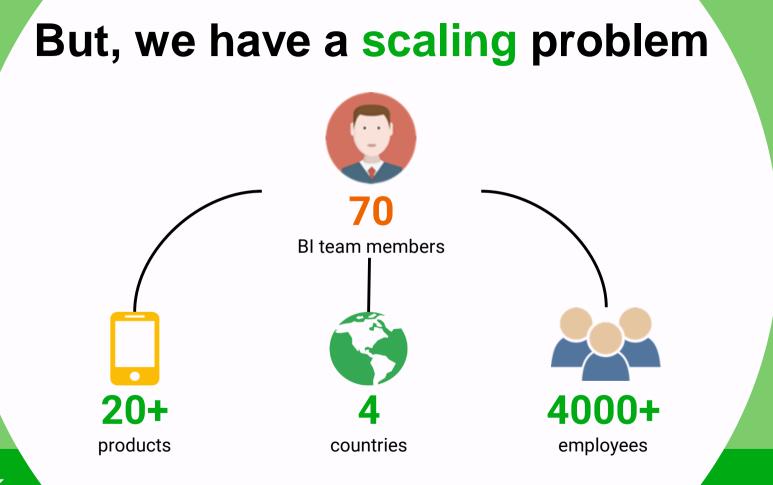
*Everyone just loves data!

*This is only business metrics data collected by BI

🔿 gojek







o gojek

What are the **Problems**?



Business Users

"I NEED D-A-T-A!"

Who can pull the data for me?How can I pull the data?Where can I get the data?How can I analyse these tons of data?



Business Intelligence

"TOO BUSY FOR AD-HOC!"

I cannot work on **impactful** projects. I am such a **bottleneck**! :(OMG! Why can't people read the data **themselves**?



⊙ gojek

What Matters for Business Users?

EASE OF USE

Find a user-friendly tool to analyse data.

T I M E

Make impactful business decisions in mere moments.

SKILL DEVELOPMENT

Help business users develop their own insights.







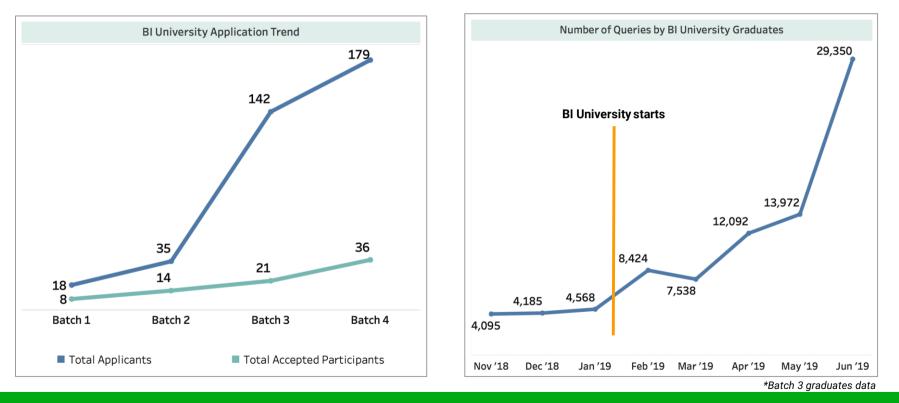
BI UNIVERSITY

Learning Community to Learn Data Analytics





Infecting the Masses



⊘ gojek

What's the Timeline?

Training Weeks (4 Weeks) To elevate students' knowledge to a shared standard

Showcase

To present their data solutions to the team and users.



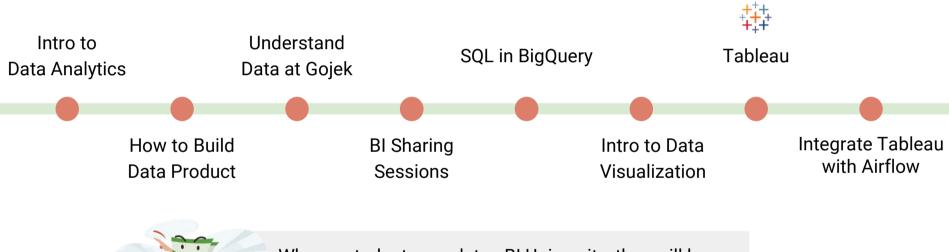
بة الحر

Mentoring Weeks (3 - 5 Weeks)

To practice their new skills by solving problems with data analysis, resulting in an insightful Tableau dashboard.

⊙ gojek

BI University Curriculum



When a student completes BI University, they will be rewarded with a Tableau creator license



BI University Project

LOKET Daily Event

Monitoring Dashboard is created by Hanum Kumala,

with Galih Rizky as her mentor

Problem

Ticket sale anomalies couldn't be detected quickly, or even detected at all

Why is this problem important?

- Initiatives can be better prepared and be more usertargeted
- Maximize sales achievement on potential revenue

LOKÉT

Enterprise Metrics Tracker

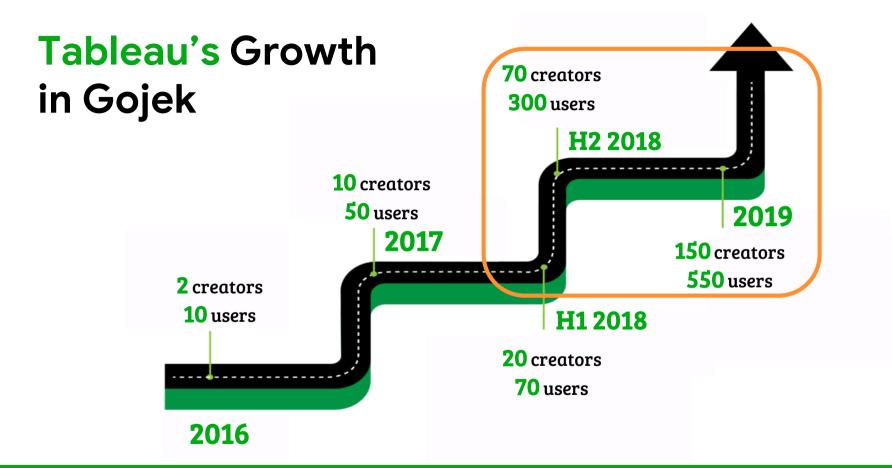
Daily Event Monitoring

January 01, 2019

PIC Name	Event Name	Daily Actual Ticket Sales	Daily Target Ticket Sales	Daily Target for Remaining Days	Total Actual Ticket Qty	Total Target Ticket Qty	Ticket Sales Progress	Total GMV
Dewi	International Basketball League	0	38	0	300	300	100.00%	IDR 61,663,000
	Makassar Music Festival	11	118	252	191	6,990	2.73%	IDR 21,963,240
Fuad	Jazz Jalanan Festival	0	83	1,018	35	2,070	1.69%	IDR 78,557,000
	ABC Anniversary Concert	2	7	8	237	420	56.43%	IDR 124,615,164
	XYZ World Tour 2015	15	26	10	886	1,200	73.83%	IDR 586,304,400
	National Football League	58	229	134	39,034	47,097	82.88%	IDR 66,056,931,000
	International Football League	О	51	127	82	7,681	1.07%	IDR 176,410,000
	Movie Festival 2017	72	37	16	3,831	6,065	63.17%	IDR 7,160,111,500
Shinta	Australia Music Tour	0	20	0	4,000	4,000	100.00%	IDR 2,968,684,540
	Jakarta Classical Concert	0	32	44	0	9,688	0.00%	IDR 0

*) Color is based on the discrepancy between Daily Target Ticket Sales and Daily Actual Ticket Sales

*Data has been masked for confidentiality reason





How can we scale even further?





DATA UNIVERSITY

LEARNING MANAGEMENT SYSTEM



BI University Testimonial Video





o gojek

Thank you!

